Obtaining Maximum Utilization with your TMS

Presented by Kyriba with Actualize Consulting and Eastman Chemical

Today's Presenters



Chad Wekelo
Partner,
Actualize Consulting



Deidre Lloyd, CTP
Senior Manager of Global
Treasury Operations,
Eastman Chemical Company

Aspire

"Every person is capable and has the desire to move up the hierarchy toward a level of self -actualization. Unfortunately, progress is often disrupted by a failure to meet lower level needs."

Self-actualization

desire to become the most that one can be

Esteem

respect, self-esteem, status, recognition, strength, freedom

Love and belonging

friendship, intimacy, family, sense of connection

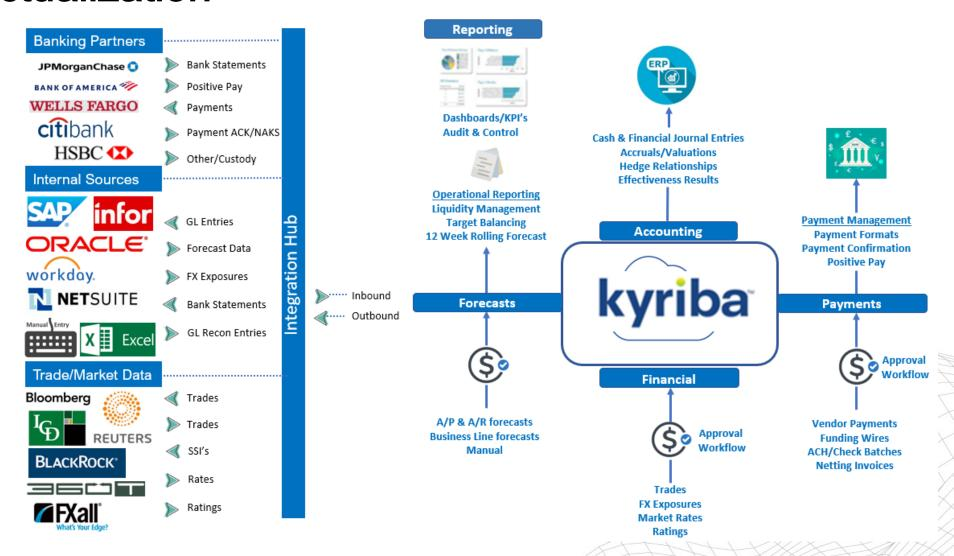
Safety needs

personal security, employment, resources, health, property

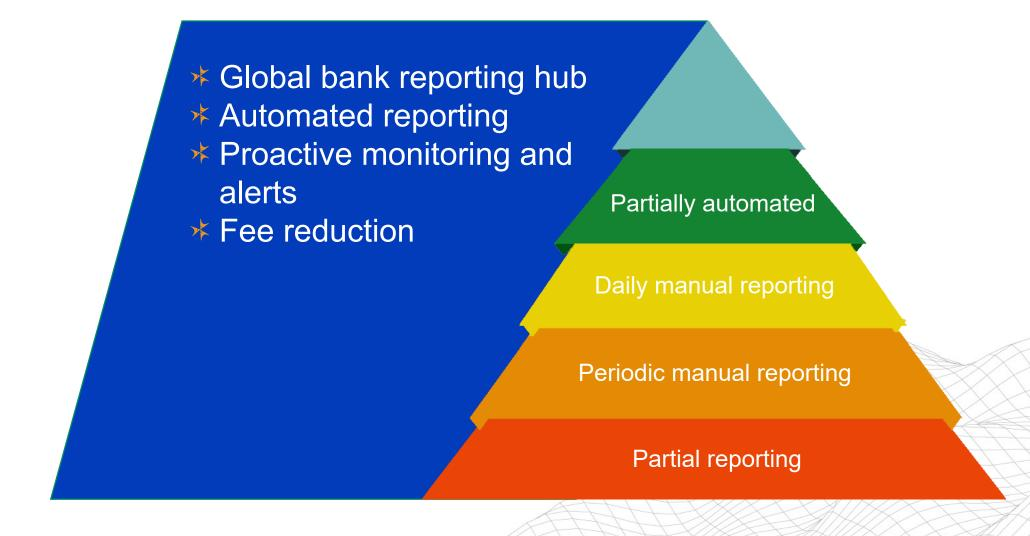
Physiological needs

air, water, food, shelter, sleep, clothing, reproduction

Actualization

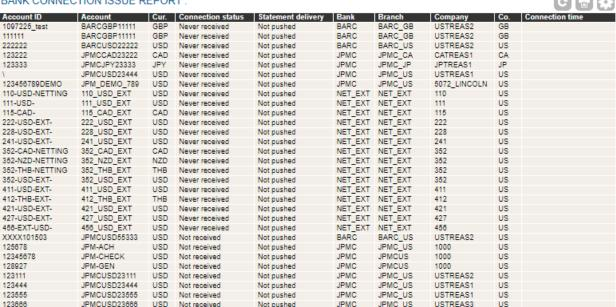


Bank Reporting




Bank Reporting Monitoring

BANK CONNECTION ISSUE REPORT:

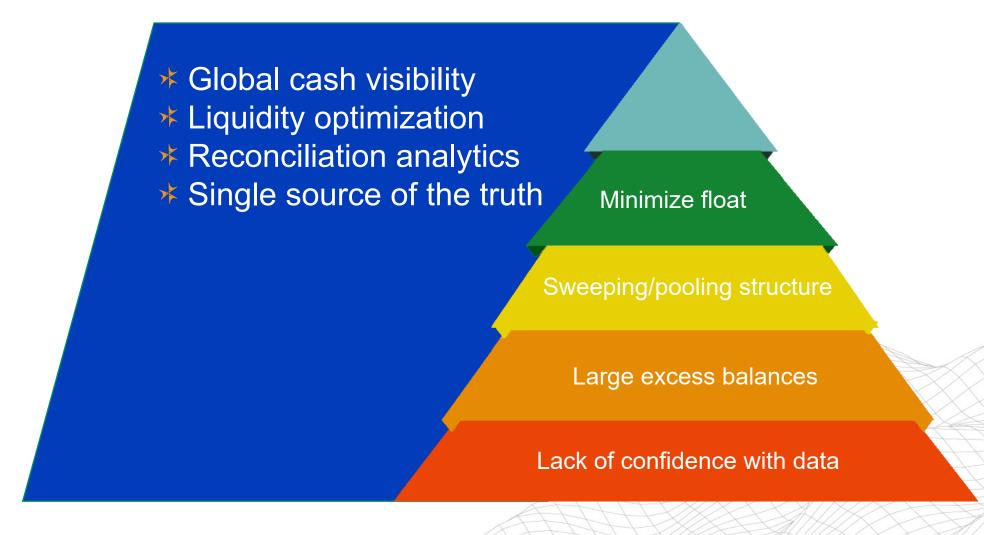


Bank/Cash balance variances report:

Account	Balance type	Cur.	07/03/2018	07/04/2018
JPMCUSD23555	Bank statement balance	USD	-	-
JP Morgan US 555	Bank ledger balance	USD	-	-
_	On hold bank transactions	USD	0.00	0.00
	Flow ledger balance	USD	0.00	0.00
	Flow ledger balance + on hold	USD	0.00	0.00



Cash Management



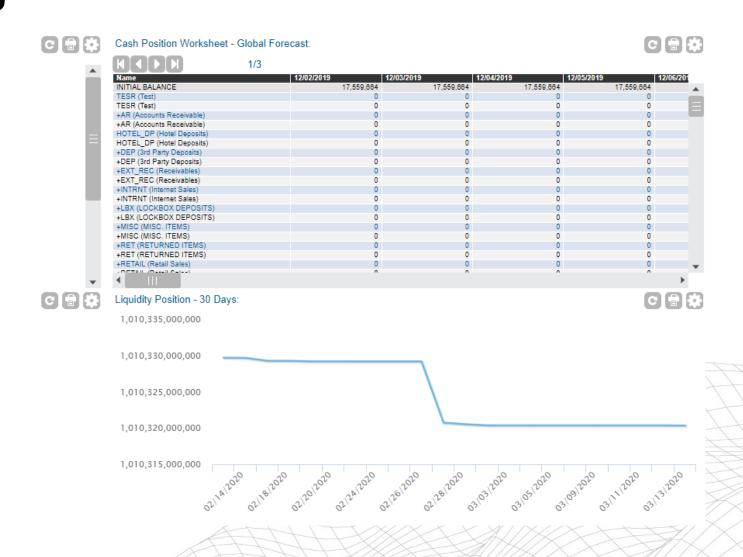
Management Reporting

Liquidity Position Global:

	Cur.	02/17/2020
Buy Commercial Paper (B-CP)	USD	1,000,000
Bond Periodic Loan (BOND)	USD	-8,639,609,899
Commercial Paper (CP)	USD	-2,300,593
Equity (EQTY)	USD	202,000
Eurodollar Loan (EURO)	USD	-113,301,611
Investment (INIV)	USD	1,000,000
Letter of Credit (LC)	USD	-494,418
PERIODIC LOAN (LOAN)	USD	-2,147,325,570
Mortgage Backed Security Debt (MBSD)	USD	-105,958,325
MONEY MARKET FUNDS (MM)	USD	12,011,004
Mutual Fund (MUT)	USD	253,445
DOMESTIC SWING LINE BORROWING	USD	-14,251,527
Debt&investment	USD	-11,008,775,494
11 (11)	USD	-61,637,810
5072-SS Lincoln (5072-SSLINCOLN)	USD	558,870
5074-SS Dallas (5074_SS_DALLAS)	USD	301,651
BI Demo Accounts (BIDEMO)	USD	1,315,033,284
	USD	1,009,075,433,569
Balances	USD	1,010,329,689,564
Balances + D&I	USD	999,320,914,070
1 YR LINE 100.0 M PAY USD 0.000000%	USD	100,000,000
1 YR LINE 200.0 M PAY USD 0.000000%	USD	195,000,000
1 YR LINE 200.0 M PAY USD 0.000000%	USD	200,000,000
1 YR LINE 300.0 M PAY USD 0.000000%	USD	298,500,000

Liquidity Position by Currency:

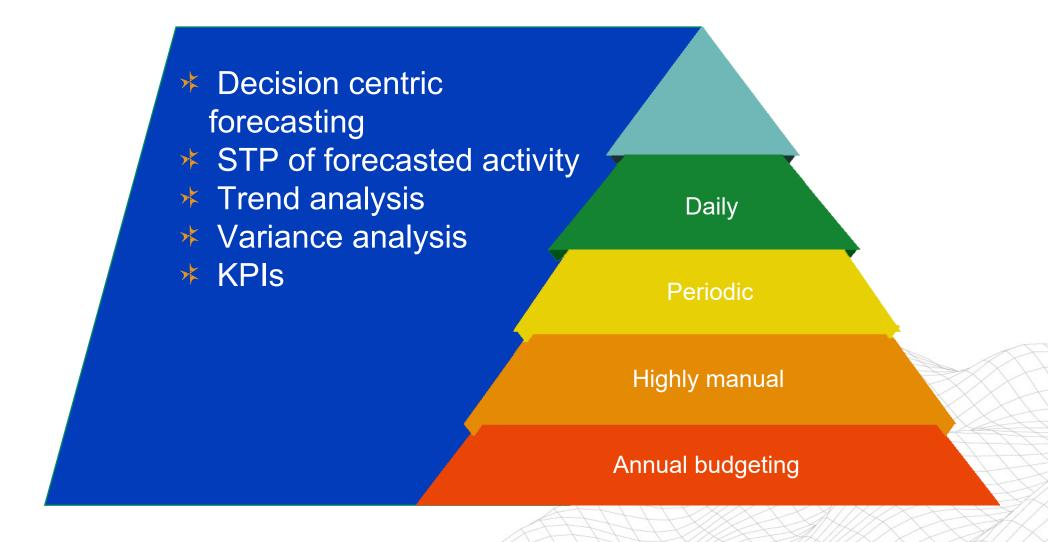
	Cur.	02/14/2020
Australian Dollar (AUD)	USD	3,616,461
Canadian Dollar (CAD)	USD	318,884,732
Chinese Yuan Renminbi (CNY)	USD	162,685,058
Colombian Peso (COP)	USD	1,302,873
Danish Krone (DKK)	USD	0
Euro (EUR)	USD	156,135,724
British Pound (GBP)	USD	478,477,590
Hong Kong Dollar (HKD)	USD	144,889,107
Japanese Yen (JPY)	USD	-105,636,347
Korean Won (KRW)	USD	84
Mexican Peso (MXN)	USD	1,229,039
Malaysian Ringgit (MYR)	USD	0
New Zealand Dollar (NZD)	USD	0
Pakistan Rupee (PKR)	USD	0
Singapore Dollar (SGD)	USD	-1
Thai Baht (THB)	USD	148,264
US Dollar (USD)	USD	1,009,941,304,228
Vietnamese Dong (VND)	USD	4
South African Rand (ZAR)	USD	0
Balances	USD	1,011,103,036,816



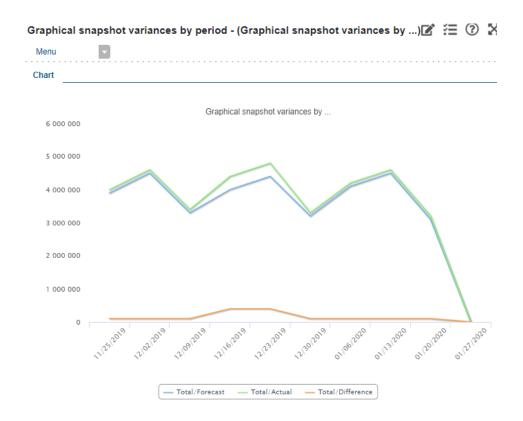
Cash Positioning

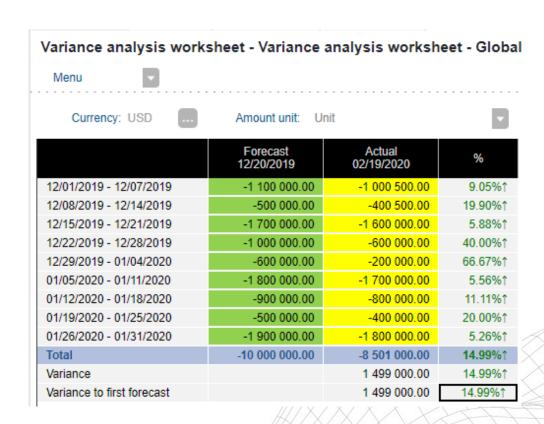
	02/17/2020 - 02/17/2020	BOFAUSD110	CITI_TEST	JPMCUSD23111	JPMCUSD55333	Total
Σ	INITIAL BALANCE	0.00	-0.00	1 247.14	653 481.47	654 728.61
· ~	+TRD_REC (Trade Receivables)	10 000 000.00	0.00	20 000 000.00	500 000.00	30 500 000.00
Σ	Operating collection	10 000 000.00	0.00	20 000 000.00	500 000.00	30 500 000.00
~	-PAY_BEN (Payroll and Benefit)	0.00	0.00	20 000 000.00	0.00	20 000 000.00
~	-TRD_PAY (Trade Payables)	0.00	50 000 000.00	10 000 000.00	0.00	60 000 000.00
Σ	Operating disbursement	0.00	50 000 000.00	30 000 000.00	0.00	80 000 000.00
Σ	Total of Operating	10 000 000.00	-50 000 000.00	-10 000 000.00	500 000.00	-49 500 000.00
~	+DRWWIRE (Draw Wire Inflow)	0.00	0.00	1 153 481.47	0.00	1 153 481.47
· 🗸	+DSBFUND (Disbursement Funding Inflow)	0.00	50 000 000.00	0.00	0.00	50 000 000.00
· ~	+INT_TRF (Internal Transfer Inflow)	0.00	0.00	50 000 000.00	0.00	50 000 000.00
Σ	Non operating collection	0.00	50 000 000.00	51 153 481.47	0.00	101 153 481.47
· ~	-DRWWIRE (Draw Wire Outflow)	0.00	0.00	0.00	1 153 481.47	1 153 481.47
· ~	-DSBFUND (Disbursement Funding Outflow)	0.00	0.00	50 000 000.00	0.00	50 000 000.00
Σ	Non operating disbursement	0.00	0.00	50 000 000.00	1 153 481.47	51 153 481.47
Σ	Total of Non operating	0.00	50 000 000.00	1 153 481.47	-1 153 481.47	50 000 000.00
Σ	Balance before decision	10 000 000.00	-0.00	-8 845 271.39	0.00	1 154 728.61
~	+CP_ISSD (Commercial Paper Proceeds)	0.00	0.00	60 000 000.00	0.00	60 000 000.00
~	+INVEST (Investments Inflow)	0.00	0.00	15 000 000.00	0.00	15 000 000.00
Σ	Financial collection	0.00	0.00	75 000 000.00	0.00	75 000 000.00
~	-CP_MATU (Commercial Paper Maturity)	0.00	0.00	75 000 000.00	0.00	75 000 000.00
Σ	Financial disbursement	0.00	0.00	75 000 000.00	0.00	75 000 000.00
Σ	Total of Financial	0.00	0.00	0.00	0.00	0.00
Σ	FINAL BALACE	10 000 000.00	-0.00	-8 845 271.39	0.00	1 154 728.61

Forecasting

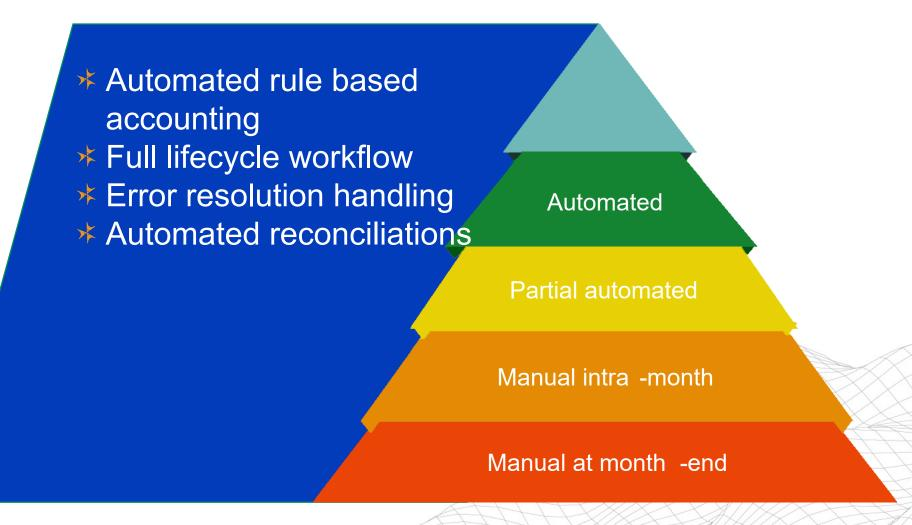


Variance Analysis

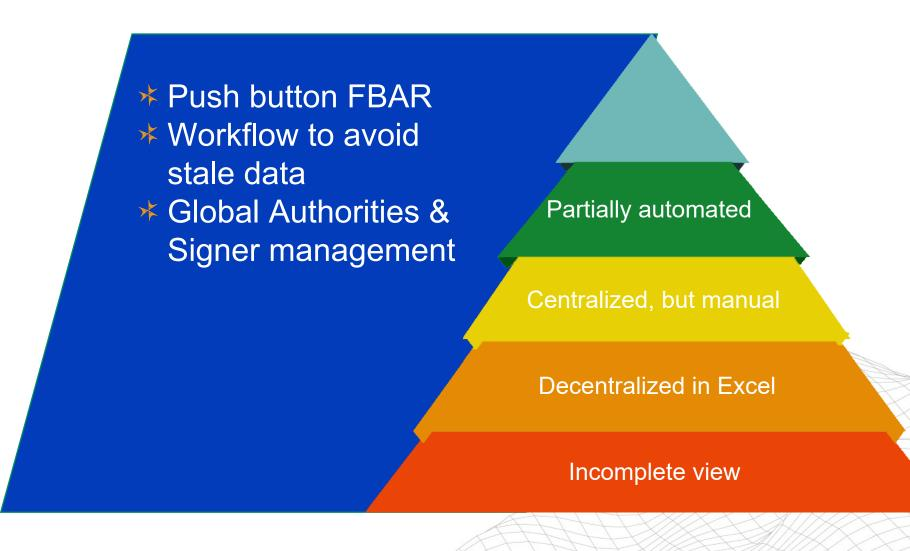




Cash Accounting



Bank Account Management



Bank Account Management

Bank Name ▼

Bank Account Management **Dormant Bank Accounts (Blue)** Bank Account Reporting Met... Number of accounts by bank Account categ... Bank accounts with less than 100 transactions Wallet sharing Reporting Method Q # of Accounts Bank of America Account code Q # of Selected Accounts Cash Flow Stat... Totals 230 Citibank (N/A) 230 g of Accounts Electronic 68 Others 01BOAUSD2993 Manual 162 01BOAUSD8337 78 JP Morgan Chase 39 01CITUSD3744 91CITUSD7924 **Cash Flow Volume** Cash Balances 32 Top 7 bank accounts by transaction volume 500M The Hongkong and Shanghai Ba. 7.5k Netting External Netting Internal 250M Number of accounts by region # of Cash Flows Slice radius by # of cash flows 3.93k 2.32k 2.5k 1.9k -250M 857 834 780 -400M I WEE BITTHER. BECCH BRECCH THE BOY TO THE BOY THE THE THE BITTH WHILE TO 178

Account Description ▼

Bank Account Management

Filer type: Individual Period analyzed: From 01/01/2019 To 12/31/2019

Signer: Charles Schulz Currency: USD Signer address: GB Currency rate date: 02/19/2020

Number of accounts: 2 Amount unit: Unit

Domestic country: United States of America

Signer	Account ID	Bank description	Bank branch	Company		Company address	Company City	Company State	Company ZIP	Company country	Bank branch country	Signer Email
Charles Schulz	00000000000000	Barclays	Barclays UK Branch	US Treasury 2	1,291,906	323 5th Ave	New York	NY	10002	United States of America	United Kingdom (Great Britain)	charles.schulz@aaa. com
Charles Schulz	0000000000000000	JP Morgan Chase	JP Morgan Japan Branch	Japan Treasury 1	0					Japan	Japan	charles.schulz@aaa. com

Filer type: Individual Period analyzed: From 01/01/2019 To 12/31/2019

Signer: John Smith Currency: USD

Signer address: US Currency rate date: 02/19/2020

Number of accounts: 2 **Amount unit: Unit**

Domestic country: United States of America

Signer	Account ID	Bank description	Bank branch	Compani		Company address	Company City	Company State	Company ZIP	I Company country	Bank branch country	Signer Email
John Smith	00000000000000	Barclays	Barolays UK Branch	US Treasury 2	1,291,906	323 5th Ave	New York	NY	10002	United States of America	United Kingdom (Great Britain)	john.smith@aaa.co m
John Smith	0000000000000000	JP Morgan Chase	JP Morgan Japan Branch	Japan Treasury 1	0					Japan	Japan	john.smith@aaa.co m

Filer type: Individual Period analyzed: From 01/01/2019 To 12/31/2019 Signer: Jane Doe Currency: USD

Signer address: US

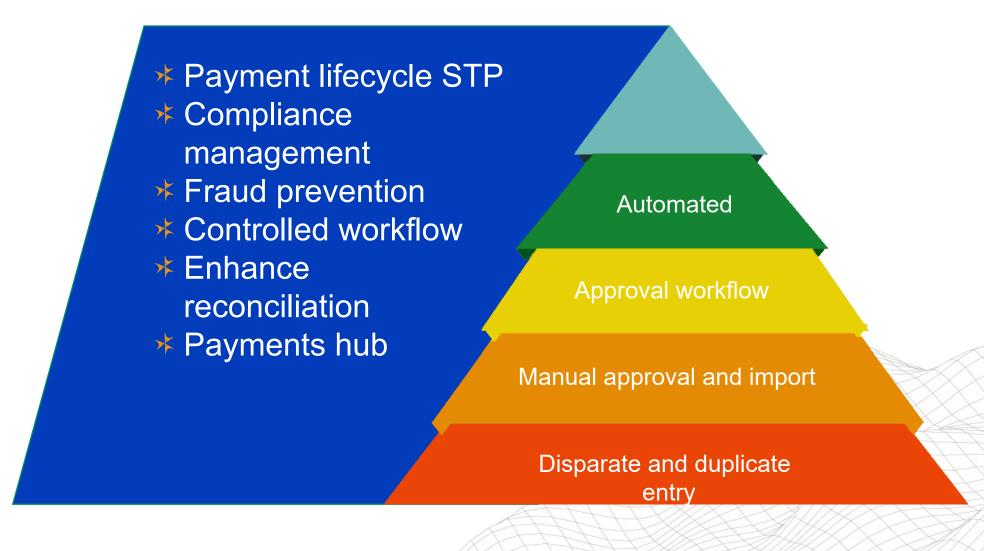
Currency rate date: 02/19/2020

Number of accounts: 2 **Amount unit: Unit**

Domestic country: United States of America

Signer	Account ID	Bank description	Bank branch	Company	Max account balance	Company address	Company City	Company State	Company ZIP	Company country	Bank branch country	Signer Email
Jane Doe	000000000000000	Barclays	Barclays UK Branch	US Treasury 2	1,291,906	323 5th Ave	New York	NY	10002	United States of America	United Kingdom (Great Britain)	jane.doe@aaa.com
Jane Doe	0000000000000000	JP Morgan Chase	JP Morgan Japan Branch	Japan Treasury 1	0					Japan	Japan	jane.doe@aaa.com

Payments

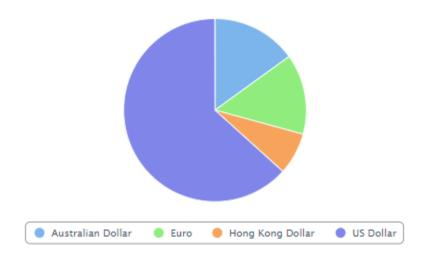


Payments

Payment dashboard:

i ayınıcını dasinboard.				G	
	Description		Draft		Regi
INTW	INTERNATIONAL WIRE	3	808.91	0	
BANA	Banamex	3	808.91	0	
INTL	Netting International Transfer	1	1 666.67	0	
BANK_1	RENAME BANK	1	1 666.67	0	
ACH		61	97 147.56	0	
BANK_3	RENAME BANK	61	97 147.56	0	
INTW	INTERNATIONAL WIRE	0	0.00	1	
BARC	Barclays	0	0.00	1	
D_TR	TREASURY TRANSFER DOMESTIC	0	0.00	2	
BOA	Bank of America	0	0.00	2	
D_TR	TREASURY TRANSFER DOMESTIC	0	0.00	1	
FEDW	FED WIRE	0	0.00	4	
INTW	INTERNATIONAL WIRE	0	0.00	6	
I_TR	TREA SURY TRANSFER INTERNATIONAL	0	0.00	1	
BOFA	Bank of America	0	0.00	12	
FEDW	FED WIRE	1	1 000.00	0	
INTW	INTERNATIONAL WIRE	0	0.00	1	
CITI	Citibank	1	1 000.00	1	
ACH		37	19 734 256.24	0	
BOOK	BOOK TRANSFER	42	653 445.40	0	
FEDW	FED WIRE	61	10 257 239.93	0	
FWIR	FT Settlement: Domestic Wire	23	10 137 946.83	0	-

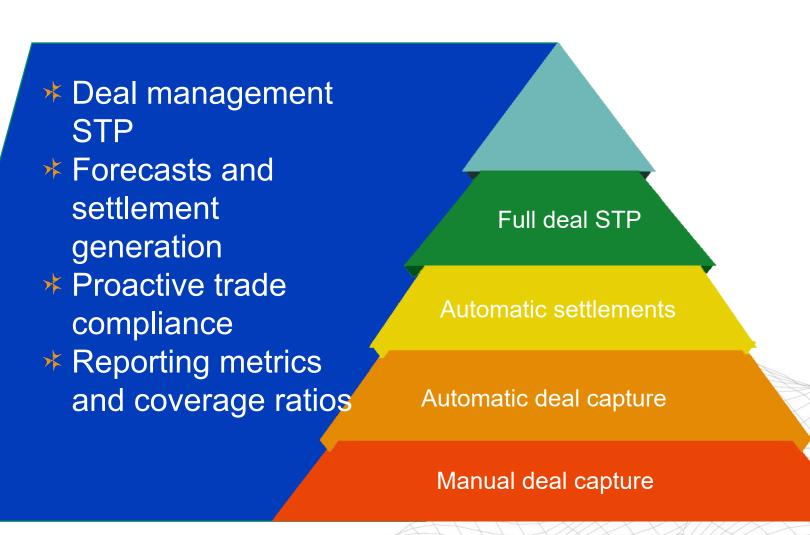
Prior Day Cash Balance by Currency - USD Conversion (For Dashboard):



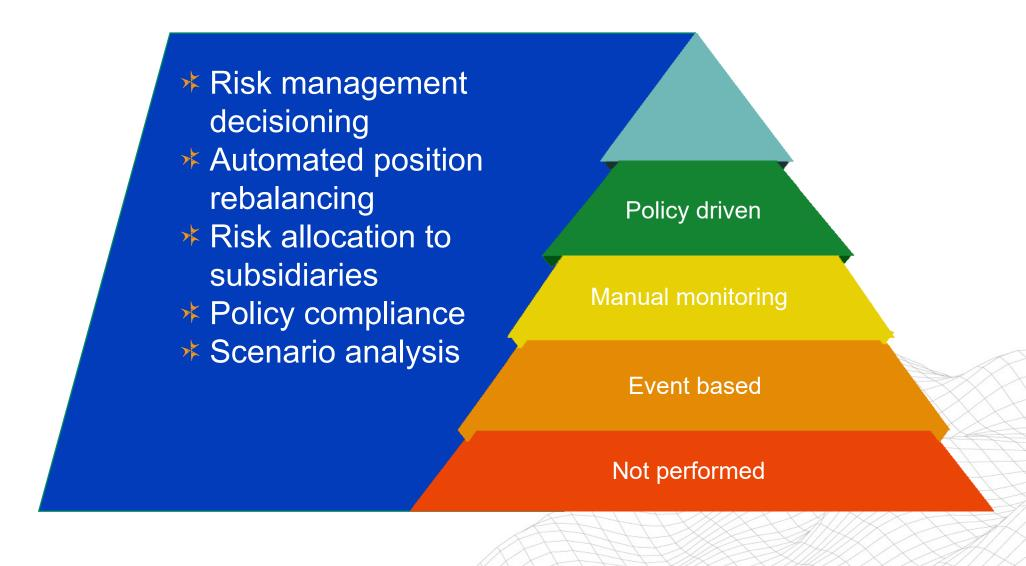
Payment Dashboard - Confirmed:

	Description		Remitted		Rejected		Total
FEDW	FED WIRE	6	10.00	1	1.00	7	11.00
INTW	INTERNATIONAL WIRE	2	0.29	0	0.00	2	0.29
BOFA	Bank of America	8	10.29	1	1.00	9	11.29
СНК	Check Transfer	6	5.76	0	0.00	6	5.76
DOM	DOMESTIC TRANSFER	2	2.00	0	0.00	2	2.00
D_TR	TREASURY TRANSFER DOMESTIC	1	1.00	0	0.00	1	1.00
FEDW	FED WIRE	1	1.00	0	0.00	1	1.00
INTW	INTERNATIONAL WIRE	6	1 384.64	0	0.00	6	1 384.64
JPMC	JP Morgan Chase	16	1 394.39	0	0.00	16	1 394.39
FEDW	FED WIRE	6	6.00	0	0.00	6	6.00
PNC	PNC BANK	6	6.00	0	0.00	6	6.00
FEDW	FED WIRE	1	0.01	0	0.00	1	0.01
SMBC	Sumitomo Mitsul Banking Corp	1	0.01	0	0.00	1	0.01
Total		31	1 410.69	1	1.00	32	1 411.69

Financial Transactions



Risk Management



Obtaining Maximum Utilization with your TMS



Chad Wekelo
Partner,
Actualize Consulting



Deidre Lloyd, CTP

Senior Manager of Global

Treasury Operations,

Eastman Chemical Company

eBook: "Best Practices for Designing Your Treasury Management System (TMS)

https://info.kyriba.com/em/bp -for -designing -your -tms